Arkansas Parole Board



FY 2021-2022

ANNUAL REPORT

Our Mission

To effectively and efficiently serve the citizens of Arkansas through the conditional release of offenders via structured and evidence-based decision-making; thereby ensuring the public's safety, empowering victims, and making certain that offenders will be provided opportunities for positive behavior change and held accountable for their actions upon release

Parole Board Members



Wendy Ryals
Vice-Chair



John Felts Chairman




Brett Morgan Secretary



Lona McCastlain Commissioner



Boyce Hamlet Commissioner



Jerry Riley
Commissioner



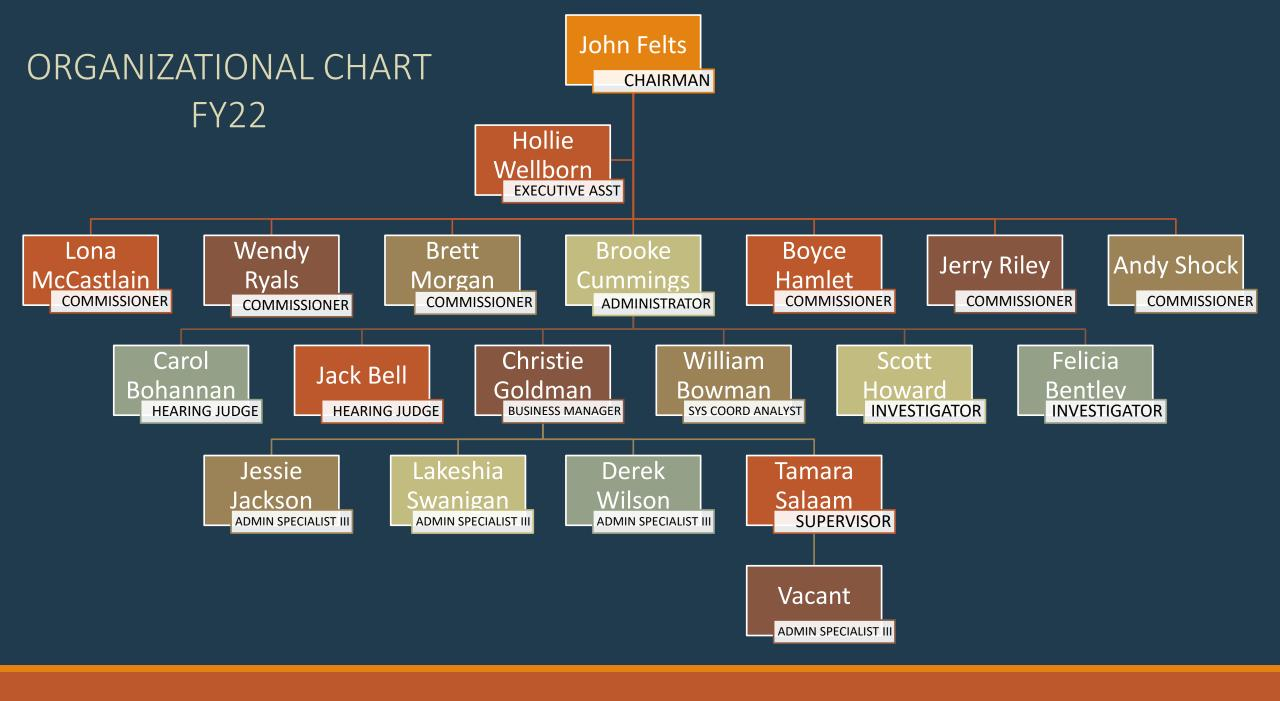
Andy Shock Commissioner

Our Vision

- Making data-driven parole decisions through:
 - The consistent application of nationally recognized evidenced-based approaches,
 - The consideration of all available case information, and
 - The application of appropriate decision criteria
- Stipulating programs, conditions, and services in a manner that enhance the reentry of offenders into the community
- Responding to parole violations appropriately and effectively by utilizing evidence-based approaches and taking into account the severity of the violation and the risks posed by the offender

Our Vision

- Providing victims of crime with opportunities to give input and with timely information regarding the decision-making process
- Collaborating with stakeholders on policies, programs, and processes
- Streamlining the decision-making process through innovative policies, programs, and technologies



Parole Board Staff Members

Brooke Cummings
Executive Administrator

William Bowman
Systems Coordination

Scott Howard Investigator

Lakeshia Swanigan Admin. Specialist Carol Bohannan
Hearing Judge

Christie Goldman
Business Manager

Felicia Bentley
Investigator

Jessie Jackson Admin. Specialist Jack Bell Hearing Judge

Hollie Wellborn
Exec. Asst. to Chairman

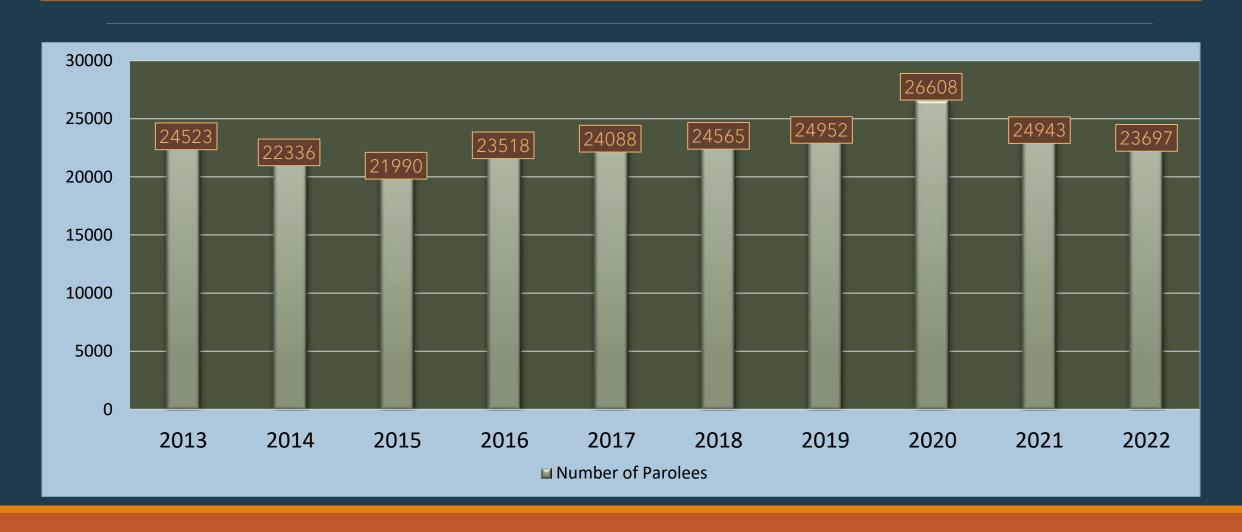
Tamara Salaam Admin. Supervisor

Derek Wilson Admin. Specialist

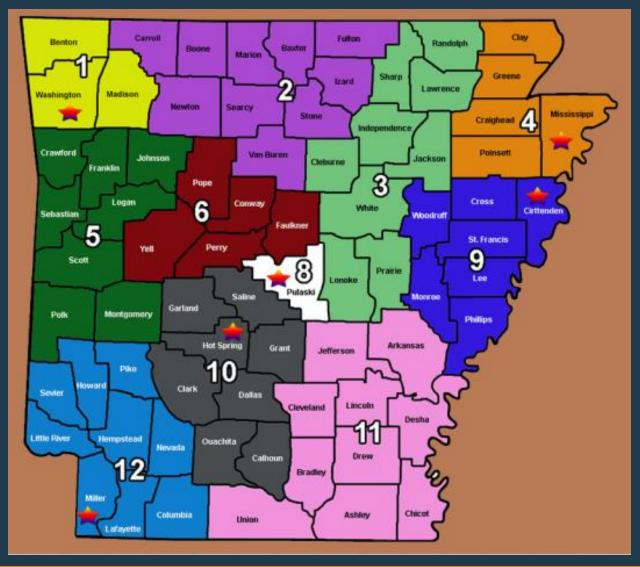
Parole Population

PAROLE POPULATION

FY13 through FY22



PAROLE POPULATION

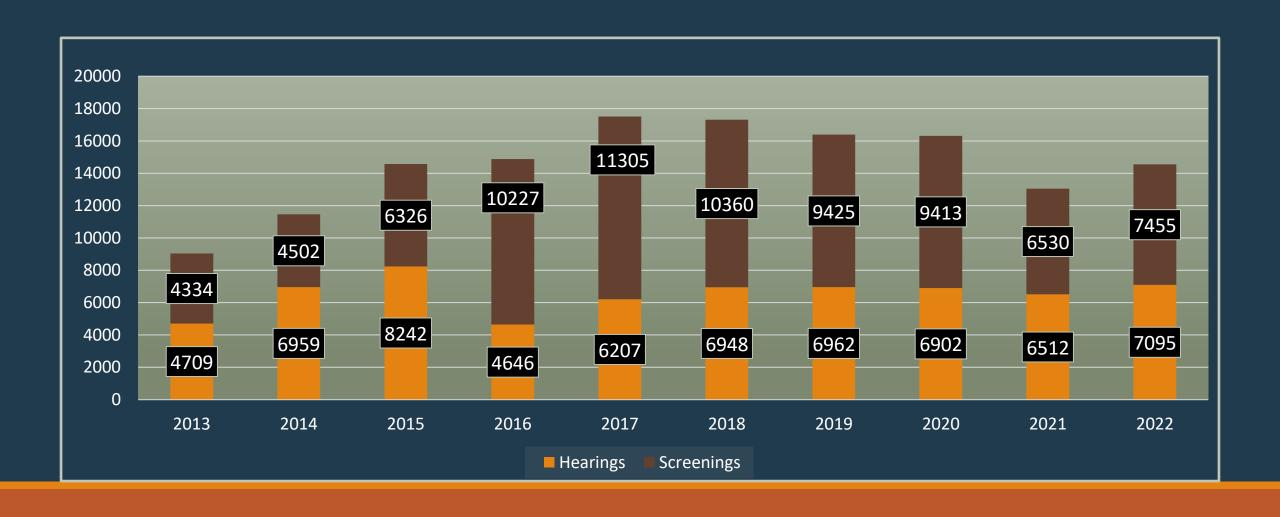


AREA	FY22
Fayetteville	2069
Mt. Home	958
Searcy	1954
Jonesboro	1326
Ft. Smith	2273
Conway	1502
Little Rock	4384
W. Memphis	820
Hot Springs	2496
Pine Bluff	2240
Texarkana	1907
ICOTS	1768
TOTAL	23697

Parole Decisions

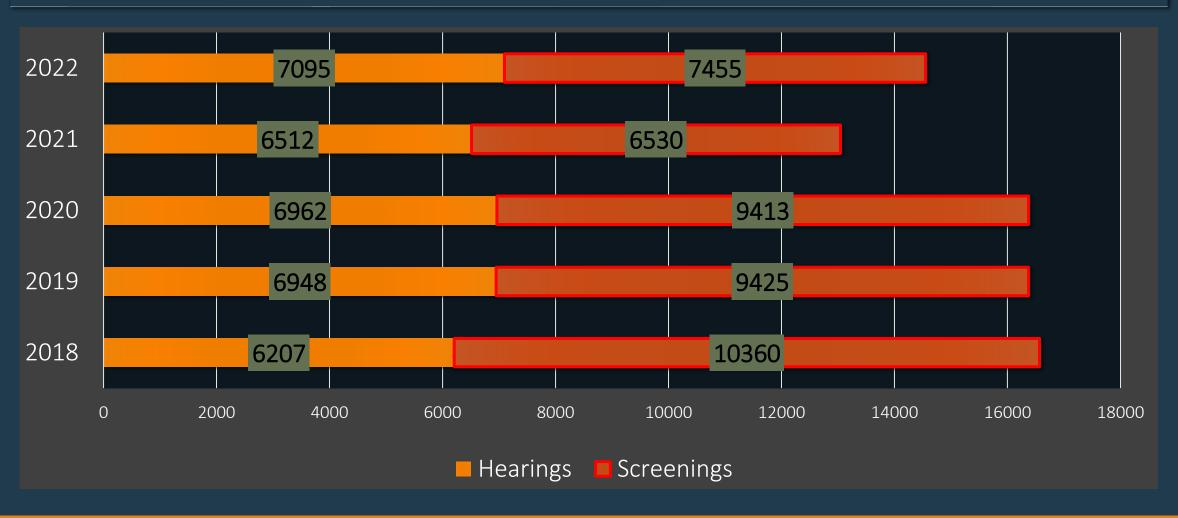
PAROLE CONSIDERATION

Hearings and Screenings



PAROLE CONSIDERATION

FY18 through FY22



VICTIM INPUT HEARINGS

MONTH	SCHEDULED	NO SHOW	CONDUCTED		ROLE ROVED	PAR DEN	OLE IIED		COME ERRED
JUL	7	1	6	-	-	6	86%	1	14%
AUG	14	1	13	2	14%	12	86%	-	
SEP	19	3	16	1	5%	18	95%	-	
ОСТ	11	-	11	-		11	100%	-	
NOV	3	-	3	1		3	100%	1	
DEC	8	1	8	2	25%	6	75%	ı	
JAN	11	1	10	2	18%	7	64%	2	18%
FEB	11	1	11	1	9%	10	91%	ı	
MAR	12	1	11	4	33.3%	7	58.3%	1	8.3%
APR	17	1	16	1	6%	16	94%	1	
MAY	18	2	16	4	22%	13	72%	1	6%
JUN	11	1	10	3	27%	7	64%	1	9%
TOTAL	142	11	132	20	14%	116	82%	6	4%

Executive Clemency

EXECUTIVE CLEMENCY

Pardons and Commutations



Parole Revocation

PAROLE REVOCATION CONSIDERATIONS

Outcomes and Violation Types

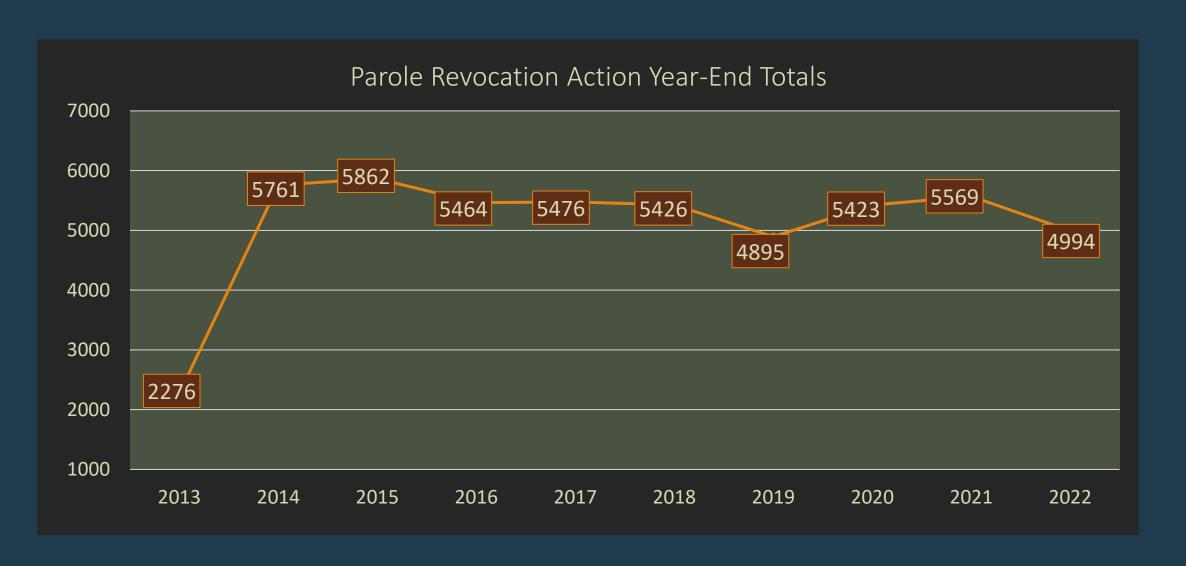
	VIOLATION TYPES				TOTAL		
FINAL ACTION	Laws and Technical	Laws Only	No Violations Noted	Technical Only	TOTAL ACTIONS		TOTAL REVOKED
Revoked	289	59	_	9	357		357
Deferred	51	39	1	2	93	551	
Reinstated	54	32	_	15	101		
Administratively Revoked	_	889	_	_	889	1489	889
Waived	485	103		12	600		600
TOTAL	879	1122	1	38	2040		1846

PAROLE REVOCATION ACTIONS

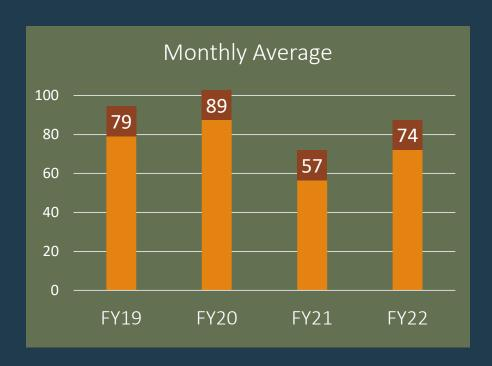
- 2379 Revoked ≥6 months
 - > 600 Waivers
 - > 889 Administrative
 - > 357 Hearings
 - > 533 STRP Removals
- 2615 90 Day STRP Completions

Total Revocation Actions: 4994

PAROLE REVOCATION

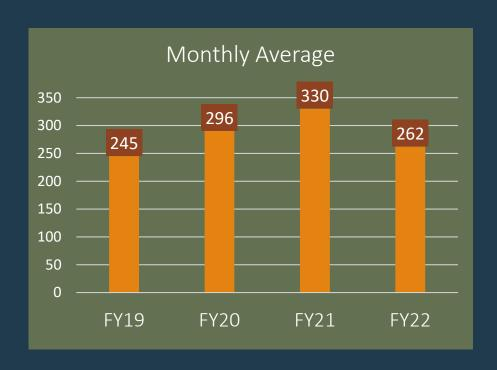


ADMINISTRATIVE REVOCATIONS



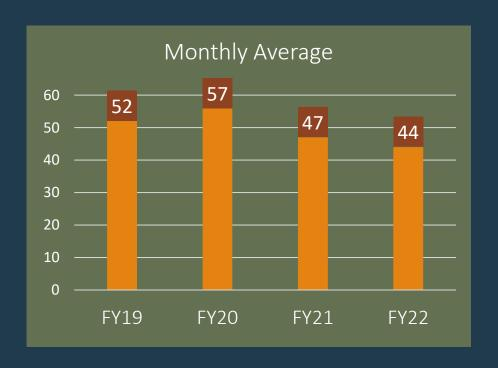
	FY19	FY20	FY21	FY22
JUL	55	100	39	71
AUG	82	103	35	76
SEP	80	110	52	82
OCT	71	116	65	59
NOV	74	114	51	73
DEC	64	95	56	59
JAN	90	99	48	59
FEB	43	107	40	73
MAR	105	96	76	103
APR	96	9644	77	78
MAY	100	33	61	86
JUN	84	52	78	70
TOTAL	944	1069	678	889

90 Day Short-Term Revocation Program Participants



	FY19	FY20	FY21	FY22
JUL	276	287	361	318
AUG	279	322	345	249
SEP	189	248	334	276
OCT	203	295	344	250
NOV	181	229	248	230
DEC	202	279	325	236
JAN	252	388	309	230
FEB	253	346	244	220
MAR	289	296	349	328
APR	262	184	380	263
MAY	274	302	366	280
JUN	277	375	350	268
TOTAL	2937	3551	3955	3148

90 Day Short-Term Revocation Program Removals



	FY19	FY20	FY21	FY22
JUL	45	73	11	55
AUG	41	57	12	42
SEP	39	58	31	48
OCT	45	64	55	46
NOV	36	63	41	29
DEC	53	66	56	43
JAN	61	70	58	33
FEB	69	71	40	36
MAR	64	40	64	55
APR	56	27	58	48
MAY	74	39	61	49
JUN	42	51	73	49
TOTAL	625	679	560	533

90 DAY SHORT-TERM REVOCATION PROGRAM

FY19 through FY22 Comparison

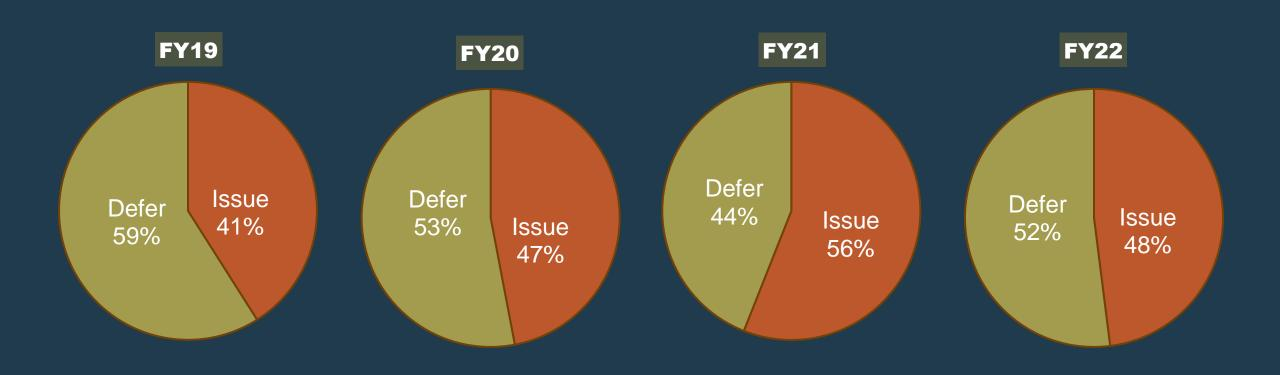
	FY19	FY20	FY21	FY22
Entered the Program	2937	3551	3955	3148
Removed	625 (21%)	679 (19%)	560 (14%)	533 (17%)
Successfully Completed	2312 (79%)	2872	3395 (86%)	2615 (83%)

83% of parolees who entered the Short-Term Revocation Program in FY22 adhered to the terms of the program and were released without having their parole revoked resulting in a return to the ADC.

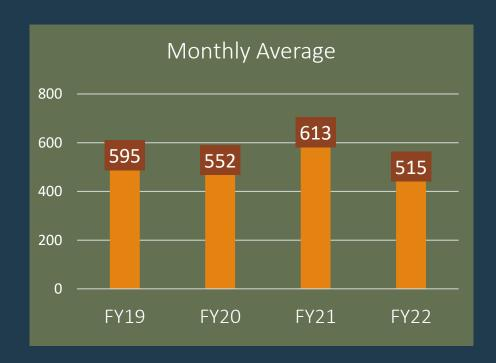
TECHNICAL WARRANTS Violation Report Review Outcomes



TECHNICAL WARRANTS Violation Report Review Outcomes



VIOLATION REPORT REVIEWS



	FY19	FY20	FY21	FY22
JUL	506	621	641	565
AUG	590	676	650	549
SEP	581	528	681	516
OCT	607	672	593	490
NOV	523	501	542	465
DEC	493	571	581	478
JAN	648	727	571	519
FEB	631	579	471	422
MAR	633	522	718	620
APR	682	375	657	512
MAY	634	242	603	503
JUN	608	607	642	536
TOTAL	7136	6621	7350	6175

Revenue & Expenditures

FISCAL YEAR 2022 REVENUE AND EXPENDITURES

0323 Expenditure Analysis

COMMITMENT ITEM	REVENUE	EXPENSES	BALANCE
Regular Salaries	1,518,392	1,448,819 (95%)	69,573
Personal Services Matching	482,678	470,465 (97%)	12,213
Maintenance & Operations	236,300	170,128 (72%)	66,172
Conference & Travel	8,411	6,318 (75%)	2,093
TOTAL	2,245,781	2,095,730 (93%)	150,051